Up to two shifts without changing the battery due to energy recovery and effective energy management

Modules for process integration: RFID technology, multiple height and weight checks, Logistics Interface

Up to 25 percent greater performance due to warehouse navigation with semi-automatic approach (optional)

Expandable to automatic operation – ideal for 3-shift operation

Highly flexible model with modular construction and integrated RFID positioning technology



ETX 513/515

Electric sideways-seated / tri-lateral stacker with swivelling or telescopic forks (1,200/1,250/1,500 kg)

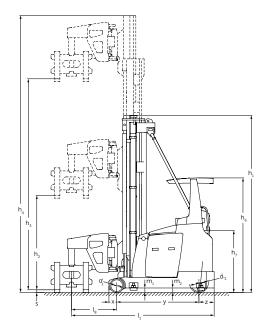
The ETX 513/515 high rack stackers are used for maximum performance in the high end area of a narrow aisle ware-house. They set new standards in terms of flexibility, economic efficiency and ergonomics.

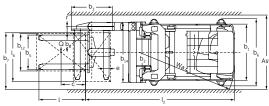
Flexibility through modular construction: The Jungheinrich modular system has more than 5 million possible configurations providing flexibility from the outset. The advantage is adaptability to any warehousing and logistics strategy. Intelligent truck management with our in-house electronic controller, and CAN-Bus system offers options for a wide range of requirements with a large number of additional safety features available. Excellent performance and energy efficiency: The important factors for fast throughput and outstanding cost efficiency. This is precisely what is offered by the Jungheinrich 3-phase AC technology with higher performance data and greater dynamics, matched by improved energy utilisation. The advantage: Full availability over two shifts in normal operation without the need to change the battery.

Tapping in to this performance level is simplicity itself for the ETX operator.

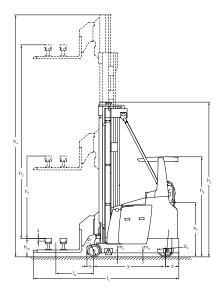
- Information transmitted via colour display. Important operating data is displayed rapidly and clearly in icon form.
- All parameters and programs can be set individually.
- Soft keys to control functions and menus.
- Camera / monitor system for effective storage and retrieval of pallets at great lift heights.
- Hydraulic control by thumb movement.
- Automotive style pedal arrangement for control and braking.
- Side seated position for fatigue-free operation.

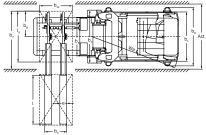






ETX 513/ 515 Pivot/traverse fork





ETX 513/ 515 telescopic fork

Technical data in line with VDI 2198

	1.1	Manufacturer (abbreviation)				Jungh	einrich			
tion	1				FTV F17	5	ETX 513			
	1.2	Model			ETX 513	ETX 515		ETX 515		
	1.3	Drive			tui latanal	1	ctric	Dilataral		
	1.4	Manual, pedestrian, stand-on, seated, order picker operation			tri-lateral stacker	tri-lateral stacker	Bi-lateral stacker	Bi-lateral stacker		
ent	1.5	Load capacity/rated load	Q	t	1.25	1.5	1.21)	1.21)		
ğ	1.6	Load centre distance	с	mm		60	00			
	1.8	Load distance	x	mm	168	193	168	193		
	1.9	Wheelbase	у	mm	1,764	2,094	1,764	2,094		
Its	2.1	Service weight		kg	6,540	7,530	6,540	7,530		
Weights	2.2	Axle load with load front/rear		kg	5,736 / 2,058	6,540 / 2,490	5,736 / 2,058	6,540 / 2,490		
¥e	2.3	Axle load without load front/rear		kg	3,810 / 2,730	4,350 / 3,180	3,810 / 2,730	4,350 / 3,180		
	3.1	Tyres		_		Vulk	ollan	1		
้รไจ้	3.2	Tyre size, front		mm	Ø 295 x 144 Ø 380 x 192 Ø 295 x 144 Ø 380					
Wheels	3.3	Tyre size, rear		mm		Ø 400				
≥ –	3.5	Wheels, number front/rear (x = driven wheels)					1x			
	4.2	Mast height (lowered)	h ₁	mm	3,820	3,920	3,820	3,920		
	4.4	Lift	h ₃	mm	5,620	1	00	5,520		
	4.5	Extended mast height	-		6,650	6,750	6,650	6,750		
	1		h ₄	mm	0,030	-		0,750		
	4.7	Height of overhead guard	h ₆	mm			61			
	4.8	Seat height/stand height	h ₇	mm	7.400	1,3		7 744		
	4.19.2	Total length (without load)		mm	3,492	3,780	3,425	3,711		
	4.20	Length to face of forks	l ₂	mm	3,176	3,475				
s	4.21	Overall width	b ₁ /b ₂	mm	1,210 / 1,450	1,210 / 1,450	1,210 / 1,210	1,210 / 1,250		
Basic dimensions	4.22	Fork dimensions	s/e/l	mm	40 / 120 / 1,200	50 / 120 / 1,200	60 / 180 / 1,200	60 / 180 / 1,200		
Ĕ	4.23	Fork carriage ISO 2328, class/type A, B			2A	2A				
cd	4.24	Fork carriage width	b ₃	mm	880	880	0	0		
asi	4.25	Width across forks	b ₅	mm	845	845	540	540		
Ξ	4.29	Reach, sideways		mm	1,290	1,290	1,300	1,300		
	4.31	Floor clearance with load under mast	m ₁	mm		8	0			
	4.32	Ground clearance, centre of wheelbase	m ₂	mm	85					
	4.33.16	Working aisle width for 1200 x 800 pallet	Ast	mm	1,600	1,600	1,400	1,450		
	4.35	Turning radius	Wa	mm	2,135	2,460	2,135	2,460		
	4.38.4	Pallet width		mm	800					
	4.38.5	Pallet length		mm	1,200					
	4.38.7	Inner clear height of operator compartment		mm	1,518					
ta	5.1	Travel speed, laden/unladen		km/h		10.5				
e da	5.2	Lift speed, laden/unladen		m/s	0.45 / 0.46	0.45 / 0.462)	0.45 / 0.46	0.45 / 0.462)		
	5.3	Lowering speed, laden/unladen		m/s			/ 0.48			
nai	5.4	Traverse speed w. / w.o. load		m/s			0.33)			
lõr	5.10	Service brake			regenerative					
Perf	5.11	Parking brake			electric spring-loaded					
-	6.1	Drive motor, output \$2.60 min.		kW	7.6					
'n	6.2	Lift motor rating at \$3 25%		kW	21.0					
tric	6.3	Battery as per DIN 43531 /35/36 A, B, C, no			3 PzS 465	5 PzS 775	3 PzS 465	5 PzS 775		
ð	1			\//Ab						
	6.4	Battery voltage/nominal capacity K5		V/Ah	80 / 465	80 / 775	80 / 465	80 / 775		
	6.5	Battery weight		kg	1,238	1,863	1,238	1,863		
ŭ	8.1	Type of drive control		15 (1)			ontrol			
Misc.	8.4	Sound pressure level at operator's ear as per EN 12053		dB (A)	65					
	8.6	Steering			electric					

For F (low profile telescopic forks) 1000 kg
 In connection with performance package to 0.52 m/s

³⁾ possible in connection with performance package to 0.4 m/s

In accordance with VDI Guideline 2198 this specification sheet provides details of the standard truck only. Non-standard tyres, different masts, optional equipment, etc. may result in different values.

		with rai	l guidance			
Pallet size [mm]	Stacking depth	Ast	Ast ₃ /VDI t	Ast ₃ /VDI theoretical		
	Side-shift version		ETX 513	ETX 515		
1200 x 800	1200	1600	3538	3820	+500	
1200 x 1200	1200	1600	3689	3971	+500	
800 x 1200	800	1300	3891	4173	+500	
V	ersion with telescopic forks		ETX 513 T/F	ETX 515 T/F		
1200 x 800	1200	1400	3698	3986	+500	
	· · · · · · · · · · · · · · · · · · ·	with wir	e guidance			
Pallet size [mm] Stacking depth Ast			Ast ₃ /VDI t	Ast ₃ practical		
	Side-shift version		ETX 513	ETX 515		
1200 x 800	1200	1705	3538	3820	+1000	
1200 x 1200	1200	1705	3689	3971	+1000	
800 x 1200	800	1370	3891	4173	+1000	
V	ersion with telescopic forks		ETX 513 T/F	ETX 515 T/F		
1200 x 800	1200	1450	3698	3986	+1000	

			Standard mast de	signs ETX 513/51	5		
	Lift h ₃ (mm)	Lowered mast height h ₁ (mm)		ł	e lift ι ₂ ιm)	Extended mast height h ₄ (mm)	
		ETX 513	ETX 515	ETX 513	ETX 515	ETX 513	ETX 515
ZT	3000	2570	2670	-	-	4150	4250
	3500	2820	2920	-	-	4650	4750
	4000	3070	3170	-	-	5150	5250
	4500	3320	3420	-	-	5650	5750
	5000	3570	3670	-	-	6150	6250
	5500	3820	3920	-	-	6650	6750
	6000	4070	4170	-	-	7150	7250
	6500	4320	4420	-	-	7650	7750
	7000	4570	4720	-	-	8150	8250
	7500	4820	4970	-	-	8650	8750
	8000	5070	5220	-	-	9150	9250
	8500	-	5470	-	-	-	9750
	9000	-	5720	-	-	-	10250
DZ	5500	2900	-	1750	-	6650	-
	6000	3100	3200	1950	1950	7150	7250
	6500	3300	3400	2150	2150	7650	7750
	7000	3500	3600	2350	2350	8150	8250
	7500	3700	3800	2550	2550	8650	8750
	8000	3900	4000	2750	2750	9150	9250
	8500	4100	4200	2950	2950	9650	9750
	9000	4300	4400	3150	3150	10150	10250
	9500	4500	4600	3350	3350	10650	10750
	10000	4700	4750	3550	3500	11150	11250
	10500	-	4950	-	3700	-	11750
	11000	-	5100	-	3850	-	12250
	11500	-	5300	-	4050	-	12750
	12000	-	5450	-	4200	-	13250
	12500	-	5650	-	4400	-	13750
	13000	-	5800	-	4550	-	14250



ETX standard equipment

- Sprung, adjustable and weight-adjustable operator seat with armrests.
- Pivoting operating module with overhead guard.
- Operating console adjustable in height and distance to the operator.
- Graphics-compatible display with function keys for status and service displays.
- Effortless, precise manoeuvring with electronic power-assisted steering.
- Camera / colour monitor system (5.6") for reliable stacking and retrieval.
- Integrated rack height select without 'No load' sensor.
- Diagonal travel with optimum speed profile (dependent on travel direction).
- Gentle movement at best efficiency due to stepless speed control of all drives.
- Electromagnetic spring-loaded brake acts on load and drive wheel.
- End position and transfer cushioning of all hydraulic functions.
- Manually overlaid swivelling /sideshift.
- Integrated diagnostic system with display and service interface.
 Energy recovery while braking and
- CAN bus networked controllers.
- Two RFID readers for load and drive
- Two RFID readers for load and drive direction.

ETX optional equipment

- 'Lifting and sideshift' performance module.
- Modular telescopic forks in various designs (standard or flat design).
- Symmetrical fork positioner for lifting loads of different sizes.
- Asymmetrical fork positioner, adjustment to load size and sideshift for comfortable picking.
- Mechanical rail guidance in different designs.
- Wire guidance for precise control in the aisle with no mechanical loading of components.
- Enclosed cab (glass version).
- Synchronised swivelling in or outside the aisle (automatic process).
- Heating in foot-well.
- Radio with CD player and MP3 interface.
- Modular system of lift / travel and lower cut-outs.
- End of aisle control with speed reduction.
- Integrated Jungheinrich personal protection system (PPS optional), factory-fitted integration into the safety computer.
- Impact protection (mixed operation of two trucks in the aisle)
- Warehouse navigation for semi-automatic approach within the aisle.

- LED working lights and LED interior lighting.
- Converters in different designs (e.g. power supply terminals, printer etc.).
- DIN A4 writing pad.
- Document holder.
- Rack height select plus automatic stacking with active reach control.
- Optional no load sensor in the fork tips or on load handler.
- Jungheinrich radio data terminals with mechanical and electrical interfaces for material flow management systems.
- Laser scanner including bracket.
 Jungheinrich Information System for Truck Management (ISM).

Built-in charger and busbar

Wherever high throughputs are required in two or three-shift operations, busbar systems have really proven themselves:

- Power supply of the truck and charging the battery in narrow aisles.
- Built-in charger.
- Three-shift operation without having to change the battery.
- No replacement batteries, no charging station, no time lost replacing batteries.
- Closed busbar for optimum protection and low contamination.
- Low installation height due to open busbar.



High level of efficiency from 'manual' to 'automatic'.

The ETX can be adapted for use in any warehouse or for any application thanks to its modularity and innovative control technology. Irrespective of whether your warehouse is manual, semi-automatic or fully automatic: The ETX has the ap-

propriate technology on board.

- RFID technology for truck positioning in narrow aisles
- Inductive guidance with multi-frequency control
- Redundant route and height measurement
- Active reach control with correction of the mast backward tilt
- Warehouse navigation with precise approach and automatic stacking
- Load handling alternatively by sideshift or telescopic forks

Modules for automation

• Automation computer with radio module for data transfer

- System interface for communication with the warehouse management computer
- Apron navigation by means of inductive guidance and cornering by RFID control
- Redundant safety cut-outs via unblock frequency or warehouse management computer
- Precise positioning for safe lifting of loads
- Optional with centring frame, perimeter monitoring and gap check (telescopic forks)
- No-load sensor
- Built-in charger with busbar operation for three-shift operation without battery change
- Personal protection system (PPS)

Prerequisite for automation

When justifying automation and the requirements which are necessary, our system consultants should be consulted in advance of a project. Here are a few examples of what is to be considered:

- Warehouse control and processes must be configurable for an automated system (warehouse management computer, warehouse management system)
- Configure warehouse environment accordingly (conveyor technology, defined transfer positions)
- Uniform loads if possible (max. two loads; observe the quality of the load carrier)
- Observe tolerances for floors and racking systems
- Area security and access monitoring
- Maximum lift heights on request

Design, commissioning and service from a single source

- We offer you:
- Design, planning and development
- Material flow, capacity planning and calculation of economic efficiency
- Fork lift trucks and racking
- Hardware and software for warehouse management and control
- Design and commissioning
- Service and support for all system components

Benefit from the advantages



Pioneers of 3-phase AC technology

More than 150,000 Jungheinrich 3-phase AC trucks are in use all over the world. This depth of knowledge is reflected in today's drive and control technology:

- Excellent productivity.
- Low energy consumption.
- Effective thermal economy.
- Reduced maintenance and wear.

High throughput levels

- 3-phase motors with high torque.
- High acceleration, rapid lift, dynamic ancillary movements.
- Quiet traverse/pivot system with high reach speeds.
- Diagonal travel speed settings as a function of travel direction and height.
- Faster duty cycles through synchronised traverse (optional).

Economic energy management

- Double energy-saving benefits through regenerative braking and lowering.
- Longer operating times on a single battery charge (up to 2 shifts).
- Shorter charge times.
- Active energy and battery management.

- Longer battery service life.
- Battery rollers for rapid battery replacement.

RFID ground control (standard)

- Truck control with transponder technology.
- Permanent route measuring for precise identification of all warehouse areas.
- High flexibility regarding switching and safety functions (aisle end stop, lift / travel cut-outs, speed reductions)
- Optimisation of travel speed profile relative to the floor topology.

Control and CAN-Bus system

- All movements and speeds can be set and adjusted via software parameters.
- Electronically controlled drive wheel brake and wear-free electromagnetic multi-plate brake on the load wheels (ETX 515).

Commissioning and maintenance

- Quick and reliable commissioning through teach-in process.
- 1000 operating hours service interval.
 Electronics with wear-free sensor system.

• The gear oil in maintenance-free and sealed for life.

Reliable operation – high availability

- Robust and maintenance-free threephase AC drive systems - no wearing parts.
- 70% fewer cables and plugs due to CAN-Bus.
- Extremely torsion-resistant mast for high residual capacities and low mast sway.

Jungheinrich warehouse navigation (optional)

- Linking the ETX to a Warehouse Management System (WMS) using a radio data terminal or scanner.
- Direct acceptance of the destination in the narrow aisle by the truck computer.
- Automatic vertical positioning.
- Automatic horizontal position control system.
- Automatic stacking operation.
- Effective twin cycles.
- Elimination of incorrect positioning through RFID location detection.
- Maximum flexibility in the warehouse, as the existing WMS can be modified to cater for warehouse extensions



Earth Moving and Material Handling Equipment Jeddah-Al-Nahda Dist-Prince Sultan Str. Kingdom of Saudi Arabia P.O. Box 52269 Jeddah 21563 Email kbahaa@arabian-roots.com Mob +966 590950582 Tel +966 126996628 Ext: 245 Fax +966 126221473 The German production facilities in Norderstedt, Moosburg and Landsberg are certified.

> Jungheinrich fork lift trucks meet European safety requirements.

